

OPMI pico from ZEISS Performance you can trust



We make it visible.

Keeping you focused on what matters most

Whether for ear, nose or laryngeal procedures, ENT specialists around the world trust premium ZEISS optical performance and proven quality for their daily work.

OPMI® pico from ZEISS offers the clarity, usability and quality you demand by combining legendary ZEISS optics with user-friendly features in a compact and robust design.

From examinations to minor outpatient surgery, the ZEISS OPMI pico lets you focus on what matters most – your patient.

ZEISS OPMI pico Performance you can trust



Clarity you can see

ZEISS OPMI pico brings fine structures and details into clear view. Leadingedge visualization technologies such as LED illumination and Varioskop® 100 deliver clear visibility. More importantly, they help you to perform high-quality examinations, treatments and small outpatient surgeries with a high level of consistency.

ZEISS OPMI pico

Performance you can trust





Halogen illumination for standard applications



LED illumination for enhanced visibility

True colors

By providing well-distributed, true-tocolor light that strongly resembles natural daylight, LED illumination enables better differentiation of anatomical structures and vessels in a much brighter and clearer way than halogen. Virtually maintenance-free, there is no need to replace light bulbs, thereby helping to reduce costs. LED illumination enables you to better visualize the region of interest, even in deep and narrow channels.



Adjust the focal length during surgery with the Varioskop 100

Optimal visibility

Apochromatic ZEISS optics and coaxially aligned illumination help to support optimal visibility through narrow and deep channels. In addition, the Varioskop 100 objective lens provides a large field of view while also enabling fine focus within the region of interest – without moving the surgical microscope. Maintain your ideal ergonomic position by selecting a preferred working distance for ear, nose or laryngeal procedures using the positionable adjustment knob.

Usability you can feel

ZEISS OPMI pico is equipped with a useroptimized design and intelligent features. Smart design elements such as the fully integrated HD video chain and a sensor-controlled stand-by position enable a streamlined clinical workflow. Experience a compact design and ergonomic functions in your daily work.

ZEISS OPMI pico

Performance you can trust





Always ready to go when you are

Ready to use

As a highly maneuverable manual surgical microscope, ZEISS OPMI pico is easy to use and position. Its simple, integrated design enables fast setup and easy maintenance. When moved from the stand-by position, the light and integrated HD camera are directly available for use.



Share your views in high resolution



Impressive HD quality


Utilize images to visually walk your patients through the procedure or simply share your expertise with colleagues. The integrated HD video camera delivers 1080p highdefinition images with high color fidelity. Conveniently capture your images during treatments or surgical procedures with a foot control panel to further enhance your workflow.

Quality you can rely on

The highest possible standards are an integral part of any surgical microscope from ZEISS. ZEISS OPMI pico is designed to optimally support you for years to come. Its design allows you to easily upgrade.

ZEISS OPMI pico

Performance you can trust





Maximum uptime

ZEISS service agreements* encompass the full range of support offerings to ensure optimal device uptime and workflow convenience. Features like a local service hotline, quick response or preventive maintenance ensure that you can always focus on what you do best: caring for your patients.

With its compact design, OPMI pico is a surgical microscope you can rely on

Designed with your needs in mind

Many ENT specialists around the world face a growing need to provide higher quality care at a better value. As a high-precision, high-performance instrument, the ZEISS OPMI pico offers just the right answer – delivering reliable support day in and day out for successfully addressing your challenges.

Shaping medical progress again and again

As one of the world's leading medical technology companies, ZEISS looks back on a successful history of over 100 years marked by numerous product developments, milestones and gold standards in close cooperation with doctors. As a major driving force of medical progress, it looks forward to shaping the next 100 years.



* Service offerings can vary in different countries. Please contact your local sales representative for more information.





Comfort T hand grip Position your OPMI pico with a comfortable hand grip.



Endoport Attach an existing endoscope camera.



Treatment unit Integrate your OPMI pico into a treatment unit.*

Technical data

S100/OPMI pico from ZEISS

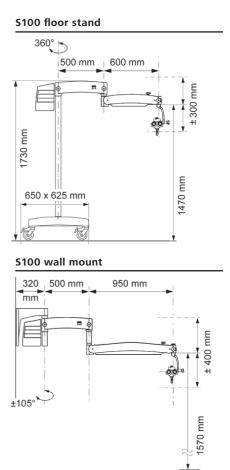
Magnification	Manual apochromatic magnification changer	
Eyepieces	10x wide-field eyepieces	
	12.5x wide-field eyepieces	
Tubes	Straight tube, focal length f = 170 mm	
	Tiltable tube 0-180°, f = 170 mm	
	Foldable tube f170/f260, incl. PROMAG [™] function for additional 50% magnification and integrated rotate function	
Focus	Objective lens f = 250 mm	
	Objective lenses from $f = 200 \text{ mm}$ to $f = 400 \text{ mm}$, in steps of 50 mm	
	Varioskop 100, focusable working distance 200-300 mm	(
Illumination system	100 W halogen illumination	
	LED illumination	
Hand grip	Comfort T hand grip	
	T hand grip	(
	Hand grips (front)	
Mount mobility	120° coupling	
	Standard coupling	
Suspension	Floor stand	(
	Ceiling mount	
	Wall mount with long arm	
	Integration into treatment unit*	
High Definition video	HD-ready 720p	
	Full HD 1080p	
	HD video camera live & streaming (Full HD 1080p) with recording license	
	HD monitors	
External video solutions	Adapter SLR camera	
	FlexioStill [™] Adapter for digital cameras	
	FlexioMotion [™] Adapter for digital camcorders	
	Endoport*	
Accessories	Aseptic splash protection for the objective lens	
	VisionGuard [®] drapes	
	Sterilizable asepsis caps and hand grip covers	(
	Instrument tray on floor stand	(

Images courtesy of:

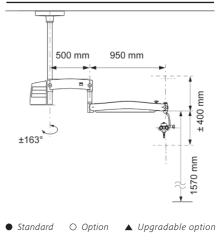
International Reference and Development Centre for Surgical Technology (IRDC), Leipzig, Germany (page 7)

* Please contact your local treatment unit dealer for more information.











Carl Zeiss Meditec AG

Goeschwitzer Strasse 51-52 07745 Jena Germany www.meditec.zeiss.com www.meditec.zeiss.com/contacts

EN_30_010_04501 SUR.5928 Printed in Germany CZ-I/2014

Г

L

The contents of the brochure may differ from the current status of approval of the product in your country. Please contact our regional representative for more information. Subject to change in design and scope of delivery and as a result of ongoing technical development. OPMI, Varioskop, VisionGuard, PROMAG, FlexioStill are either trademarks or registered trademarks of Carl Zeiss Meditec AG. Printed on elemental chlorine-free bleached paper.

┛